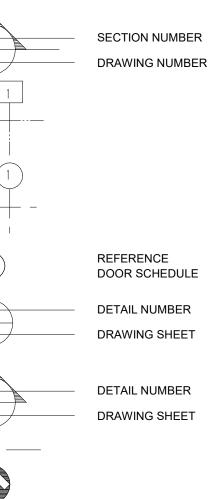
GENERAL LOCATION MAP	LOCATIC	on Maf	5	Area ( Covered Pat Front Porch Garage Ground Floo Second Floo Built	io 6 7 2 r 7
				Living	Are
				Ground Floo	r 75
Γ				Second Floo	r 1′
I				Total: 2	18
INDEX OF DRAWIN	GS		REFEF	RENCE SYMB	OLS
<ul> <li>A100 COVER PAGE</li> <li>A101 SITE PLAN / ROOF</li> <li>A102 ARCH GROUND FLOOR PLAN</li> <li>A102.1 ARCH SECOND FLOOR PLAN</li> <li>A102.2 DIMENSIONAL GROUND FLOOR PLAN</li> <li>A102.3 DIMENSIONAL SECOND FLOOR PLAN</li> </ul>		BUILDING/W	ALL SECTION		- SECT - DRAV
A103ELEVATIONS NOTH & SOUTHA103.1ELEVATIONS EAST & WEST	Approver Approver		ONCRETE GRID LINE HERWISE NOTED		
A104TRANSVERSAL SECTIONSA104.1LONGITUDINAL SECTIONSA105ELECTRICAL GROUND FLOOR PLANA105.1ELECTRICAL SECOND FLOOR PLANA102ADDEDUIES A SUMPLY	I Approver		EAM, AND OR WALL GRID LINE		
A106 SCHEDULE & QUANTITIES A107 CARPENTRY & BATH DETAILS	Approver Approver	DOOR NUM	BER		REFE DOOI
		DETAIL REF	ERENCE	•	DETA
MATERIALS LEGENE	)	SECTION/EL	EVATION REFERENCE	•	DETA
	PLYWOOD	CENTER LIN	IE		- DRAV
BRICK WOOD FLOOR	CEMENT, GROUT, GRASS OR SAND	NORTH REF	ERENCE		
C.M.U. INSULATION	CEILING TILE	ADDENDUM REFERENCE			
STEEL HOR. SIDING		REFERENCI	E TO WINDOW		
ROUGH WOOD ROOF SHINGLE	DEFAULT CUT MATERIAL				
CONSTRUCTION DRAWING ARCHITECTURAL DRAWINGS ORGANIZATION: ARCHITECTURAL DRAWINGS OCCUR FIRST IN THE DOCUMENTS P ECTIONS, GENERALLY ACCORDING TO THE PARTICULAR ASPEC S NUMBERED SEQUENTIALLY, AS FOLLOWS: 1. GENERAL INFORMATION 2. SITE 3. FLOOR PLAN/S 4. CEILINGS, FLOOR FINISHES 5. ROOF 6. EXTERIOR ELEVATIONS 7. SECTIONS 8. INTERIOR ELEVATIONS, CABINETWORK 9. ADDITIONAL INFORMATION / ANCILLARY CONSTRUCTION CONSULTANT DRAWINGS ORGANIZATION: DRAWINGS PREPARED BY SEPARATE CONSULTANTS OCCUR AFT THE ARCHITECTURAL DRAWINGS IN THE FOLLOWING SEQUENCE,	ACKAGE AND ARE ORGANIZED INTO T OF WORK ON THE PROJECT. EACH SE N DETAILS FOR THIS SET OF DOCUMEN	ECTION NTS.	ADMINISTRATION OF DRAWINGS). THE ARC DAMAGES RESULTING NOITUCEXE EHT GNIS RESULTING FROM CH THE CONTRACT DOC GNITUCEXE ESOHT Y CHANGES NOT APPR 2 CONTRACTOR SHA MUNICIPALITY IN WHI CONTRACTOR SHALL PERMITS INCLUDING 3 CONTRACTOR SHA PROOF OF COVERAG 4 WITH ANY QUESTIC CONCERNING PLANS RO( RENWO EHT TCA 5 CONTRACTOR SHA AND UNDERSTAND AN JOB SITE. THE CONTF ANY DISCREPANCIES AND OR CONDITIONS DRAWINGS. 6 ENGINEER. THE AF	ASSUME RESPONSIBILITY FOR THE CONTRACT FOR (WORKING HITECT IS NOT RESPONSIBLE FOI STNEMUCOD TCARTNOC EHT FO GIVREPUS ROF DNA NOITCURTSNO ANGES IN THE WORK NOT SET FO JMENTS, SEGAMAD RO, KROW EH B SNOISSIMO DNA SRORRE MORF DVED IN WRITING TO THE ARCHIT ALL HOLD ALL REQUIRED LICENCE CH THE THE WORK IS TO BE PERF BE RESPONSIBLE FOR OBTAINING ANY AND ALL PERMITTING FEES. ALL BE FULLY INSURED AND SUBM E AND COVERAGE AMOUNTS WIT DNS, COMMENTS OR DISCREPANC ELBISSOP SA NOOS SA )TCETIHO TNOC LLAHS ROTCARTNOC ALL FEILD VERIFY AND BE RESPON L DIMENSIONS AND CONDITIONS CACTOR SHALL NOTIFY THE ARCH VARIATIONS ETC. WITH THE DIME INDICATED OR NOT INDICATED OI RCHITECT IS NOT RESPONSIBLE FO DRS, DAMAGES, YB DEILPPUS .CTE	D DC. DRTH IN IT SAND OR ECT S IN THE ORMED. GALL IT H BID. DIES RA ISIBLE AT THE ITECT OF ENSIONS N THESE OR
L. LANDSCAPE / IRRIGATION C. CIVIL S. STRUCTURAL M. MECHANICAL E. ELECTRICAL P. PLUMBING REFER TO EACH INDIVIDUAL CONSULTANT'S DOCUMENT PACKAG INTERNAL ORGANIZATION, KEYING AND SYMBOL SYSTEMS FOR E.			GNITSIXE AND CHANG INFORMATION. 7 PROJECT SITE, EX SPECIFICATIONS (IF F TAHT STNARRAW DN	COL ,SNOISNEMID .E.I ,SNOITIDNO SES RESULTING FROM INCORREC AMINED THE DRAWINGS AND ART OF CONTRACT) EHT DETISIV A SEERGA REDDIB EHT ,DIB A GNI THEY ARE ADEQUATE FOR THE P DJECT.	T SAH EH TTIMBUS

Area Chart ed Patio 68 SF 79 SF Porch 470 SF 753 SF l Floor 1105 SF Floor 2475 SF

\_iving Area Floor 753 SF Floor 1105 SF 1858 SF

#### SYMBOLS



# HOUSE MOD G



#### **PROJECT GENERAL NOTES**

**19.** ALL WALL & CEILING FINISHES TO BE CLASS B OR BETTER, FLAME SPREAD 26-75 WITH MAXIMUM SMOKE DEVELOPED OF 450. **20.** ALL INTERIOR TRIM TO BE CLASS C, FLAME SPREAD 76-200 WITH MAXIMUM SMOKE DEVELOPED OF 450. **21.** FLOOR COVERINGS TO HAVE A FLAME SPREAD RATING NOT **K NOT SET FORTH IN** TO EXCEED 75. 22. ALL COMBUSTIBLE INTERIOR FINISH & TRIM ITEMS ARE TO BE ORRE MORF AND OR APPLIED DIRECTLY TO A NON-COMBUSTIBLE BASE. THE ARCHITECT

23. PROVIDE AND INSTALL OCCUPANCY SIGN IN A CONSPICUOUS LOCATION IN ACCORDANCE WITH STATE & LOCAL CODES. 24. PROVIDE AND INSTALL OCCUPANCY SIGN IN A CONSPICUOUS LOCATION IN ACCORDANCE WITH STATE & LOCAL CODES. **25.** SIGNAGE AS SHOWN IN THESE DRAWINGS IS SCHEMATIC ONLY FOR ILLUSTRATION PURPOSES AND DOES NOT IMPLY OR DESCRIBE ANY MEANS, METHODS, OR DETAILS PERTAINING TO INSTALLATION OF THE SIGNAGE. IT SHALL BE SOLELY THE SIGN CONTRACTOR'S RESPONSIBILITY TO DESIGN, FABRICATE, AND

INSTALL THE SIGN UNDER SEPARATE PERMIT. ANY AND ALL STRUCTURAL CONSIDERATIONS SHALL BE COORDINATED BETWEEN THE SIGNAGE CONTRACTOR, OWNER, AND HIS DESIGN PROFESSIONALS. THE SIGN CONTRACTOR SHALL SUBMIT SHOP DRAWINGS DESCRIBING THE SIGNAGE DESIGN INCLUDING FINISHES, COLORS AND DESIGN DIMENSIONS TO THE OWNER FOR DESIGN INTENT REVIEW ONLY PRIOR TO SIGN FABRICATION. 26. SPRINKLER WORK WHERE REQUIRED BY CODE OR CONSTRUCTION CONDITIONS SHALL BE SUBMITTED UNDER SEPARATE PERMIT BY A LICENSED SPRINKLER CONTRACTOR. TIE SPRINKLER & FIRE ALARM INTO BASE BUILDING FIRE PROTECTION

SYSTEM. **27.** NO ELEMENTS ARE TO BE ATTACHED TO OR SUPPORTED FROM THE ROOF DECK. **28.** G.C. SHALL NOT USE GAS POWERED CONSTRUCTION EQUIPMENT

These drawings have been prepared as one coordinated set of drawings and are complimentary. What is required by one drawing is required by all of the drawings, even if a detail or reliance on a single or select few sheet(s) of the drawings without consideration for the information included in the entire the basis for a request for additional compensation or time.

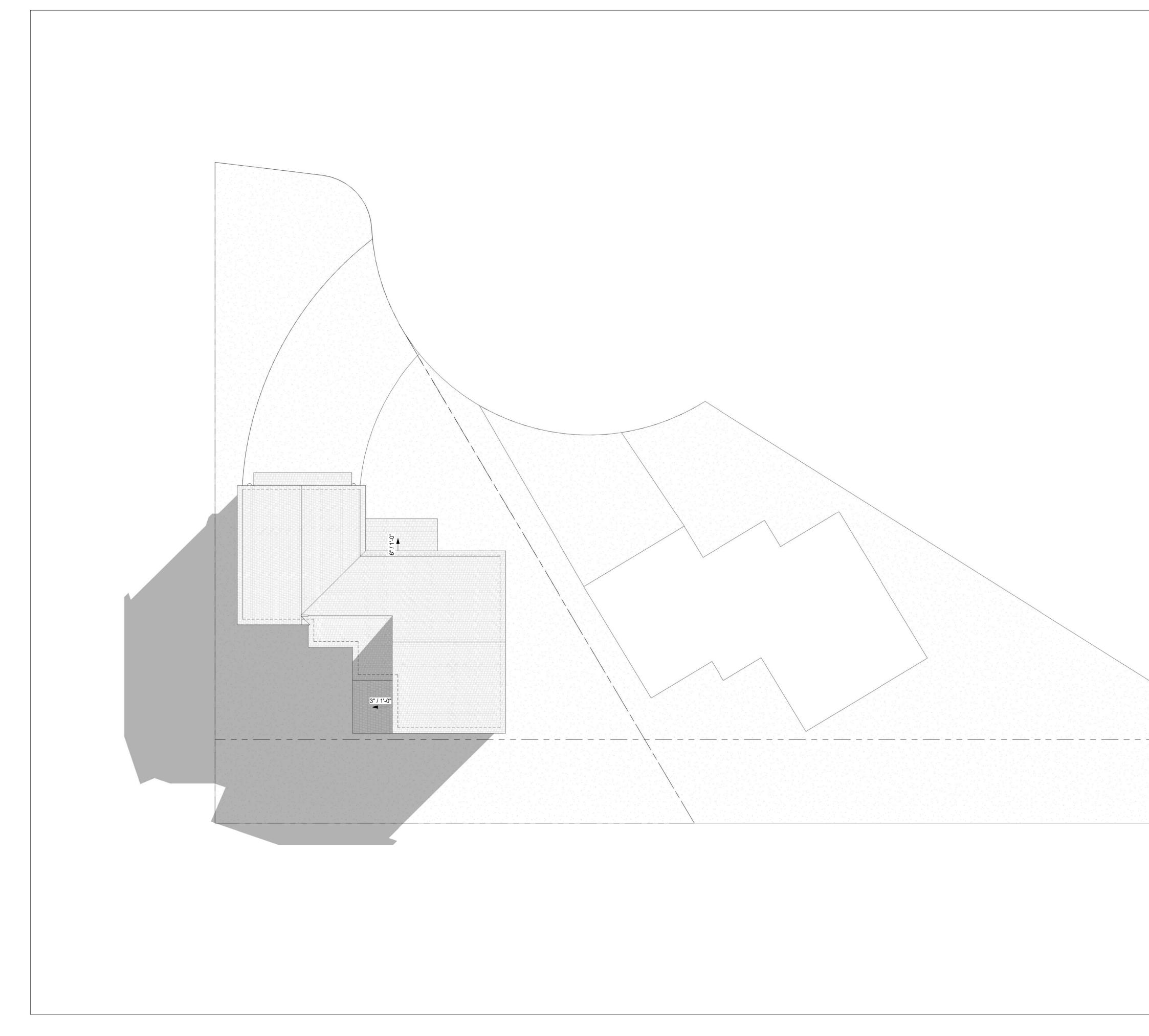
SYSTEM. CONTRACTOR TO COORDINATE INSTALLATION WITH THE SECURITY COMPANY SELECTED BY OWNER.

P.P.T. - PRESERVATIVE PRESSURE TREATMENT

Checked by

Author Checker

ADELANTUS





BUILDING DESIGN DRAWINGS AS, INSTRUMENTS OF SERVICE ARE AND SHALL REMAIN EXCLUSIVE PROPERTY OF THE ARCHITECT WHETHER THE PROJECT FOR WHICH THEY ARE MADE IS TO BE EXECUTED OR NOT, THEY ARE NOT TO BE USED BY THE OWNER ON OTHER PROJECTS OR EXTENSIONS TO THIS PROJECT EXCEPT BY AGREEMENT IN WRITING FROM THIS ARCHITECT.

**Structural Consultant:** Name: Villareal Design Group, LLC Address: Phone: 210 726 6100 e-mail: Jose@VillarealDesing.com

**MEP Consultant:** Name: Address: Phone: e-mail:

**LANDSCAPE Consultant:** Name: Address: Phone: e-mail:

**CIVIL Consultant:** Name: Address: Phone: e-mail:

Owner

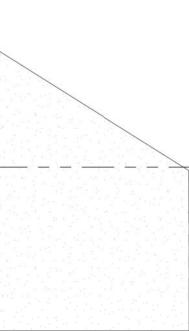
#### House MOD G

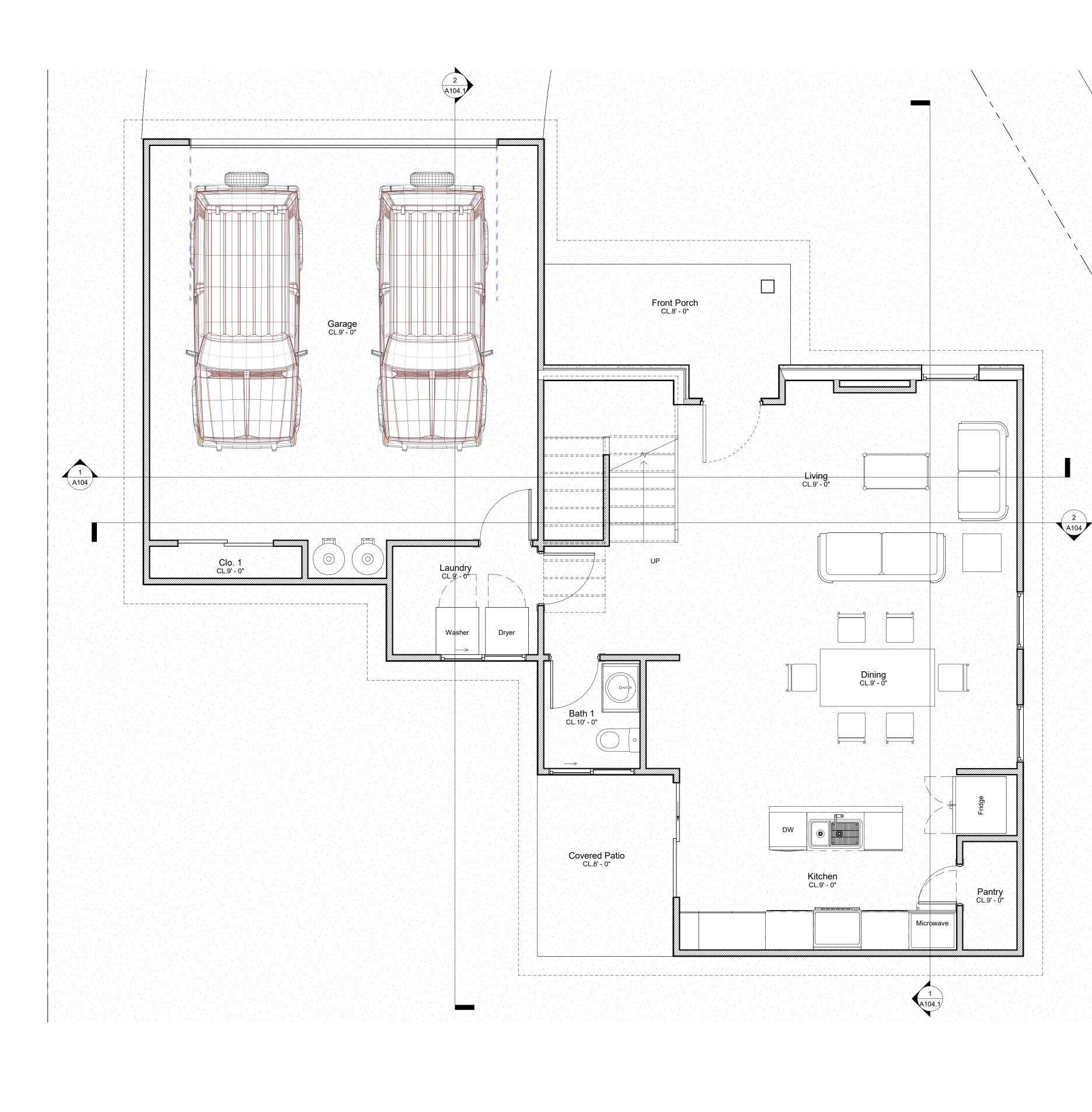
Enter address here



### A101

Project number Date Exported Drawn by Checked by Project Number Issue Date 6/8/2023 5:30:00 PM Author Checker







BUILDING DESIGN DRAWINGS AS, INSTRUMENTS OF SERVICE ARE AND SHALL REMAIN EXCLUSIVE PROPERTY OF THE ARCHITECT WHETHER THE PROJECT FOR WHICH THEY ARE MADE IS TO BE EXECUTED OR NOT, THEY ARE NOT TO BE USED BY THE OWNER ON OTHER PROJECTS OR EXTENSIONS TO THIS PROJECT EXCEPT BY AGREEMENT IN WRITING FROM THIS ARCHITECT.

**Structural Consultant:** Name: Villareal Design Group, LLC Address: Phone: 210 726 6100 e-mail: Jose@VillarealDesing.com

**MEP Consultant:** Name: Address: Phone: e-mail:

**LANDSCAPE Consultant:** Name: Address: Phone: e-mail:

**CIVIL Consultant:** Name: Address: Phone: e-mail:

Owner

#### House MOD G

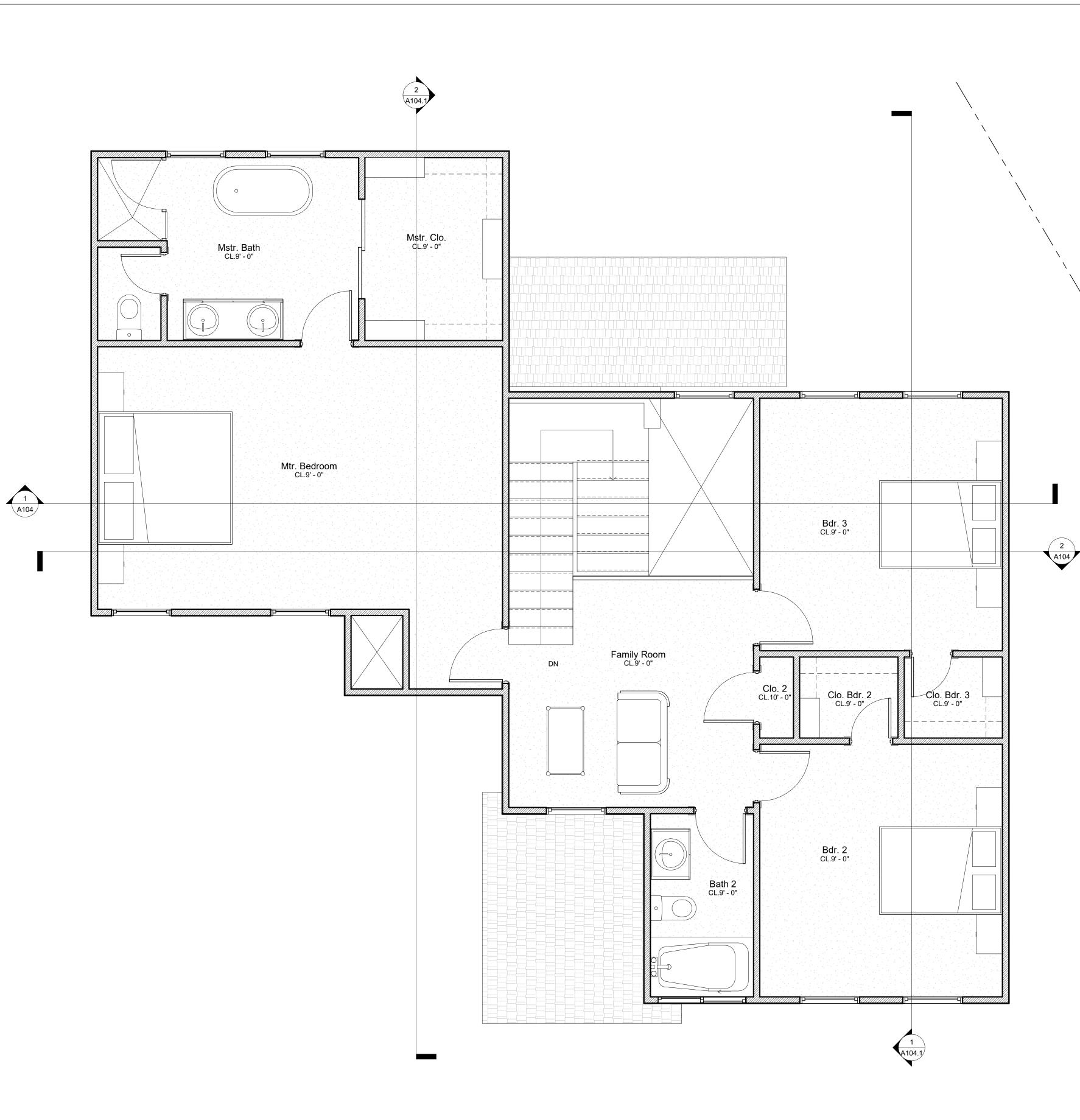
Enter address here





Project Number Issue Date 6/8/2023 5:30:01 PM Author Checker

Project number Date Exported Drawn by Checked by





BUILDING DESIGN DRAWINGS AS, INSTRUMENTS OF SERVICE ARE AND SHALL REMAIN EXCLUSIVE PROPERTY OF THE ARCHITECT WHETHER THE PROJECT FOR WHICH THEY ARE MADE IS TO BE EXECUTED OR NOT, THEY ARE NOT TO BE USED BY THE OWNER ON OTHER PROJECTS OR EXTENSIONS TO THIS PROJECT EXCEPT BY AGREEMENT IN WRITING FROM THIS ARCHITECT.

**Structural Consultant:** Name: Villareal Design Group, LLC Address: Phone: 210 726 6100 e-mail: Jose@VillarealDesing.com

**MEP Consultant:** Name: Address: Phone: e-mail:

**LANDSCAPE Consultant:** Name: Address: Phone: e-mail:

**CIVIL Consultant:** Name: Address: Phone: e-mail:

Owner

#### House MOD G

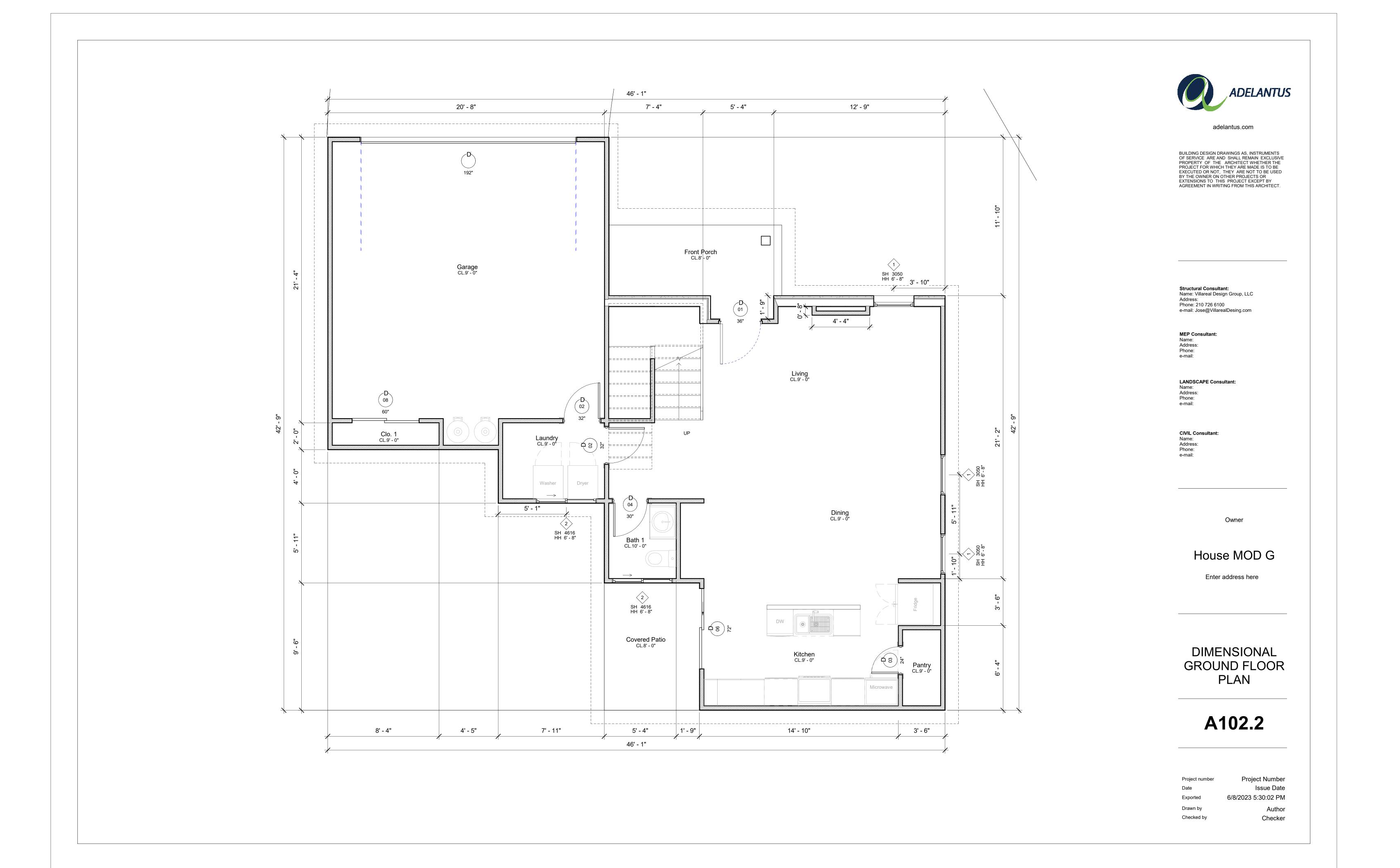
Enter address here

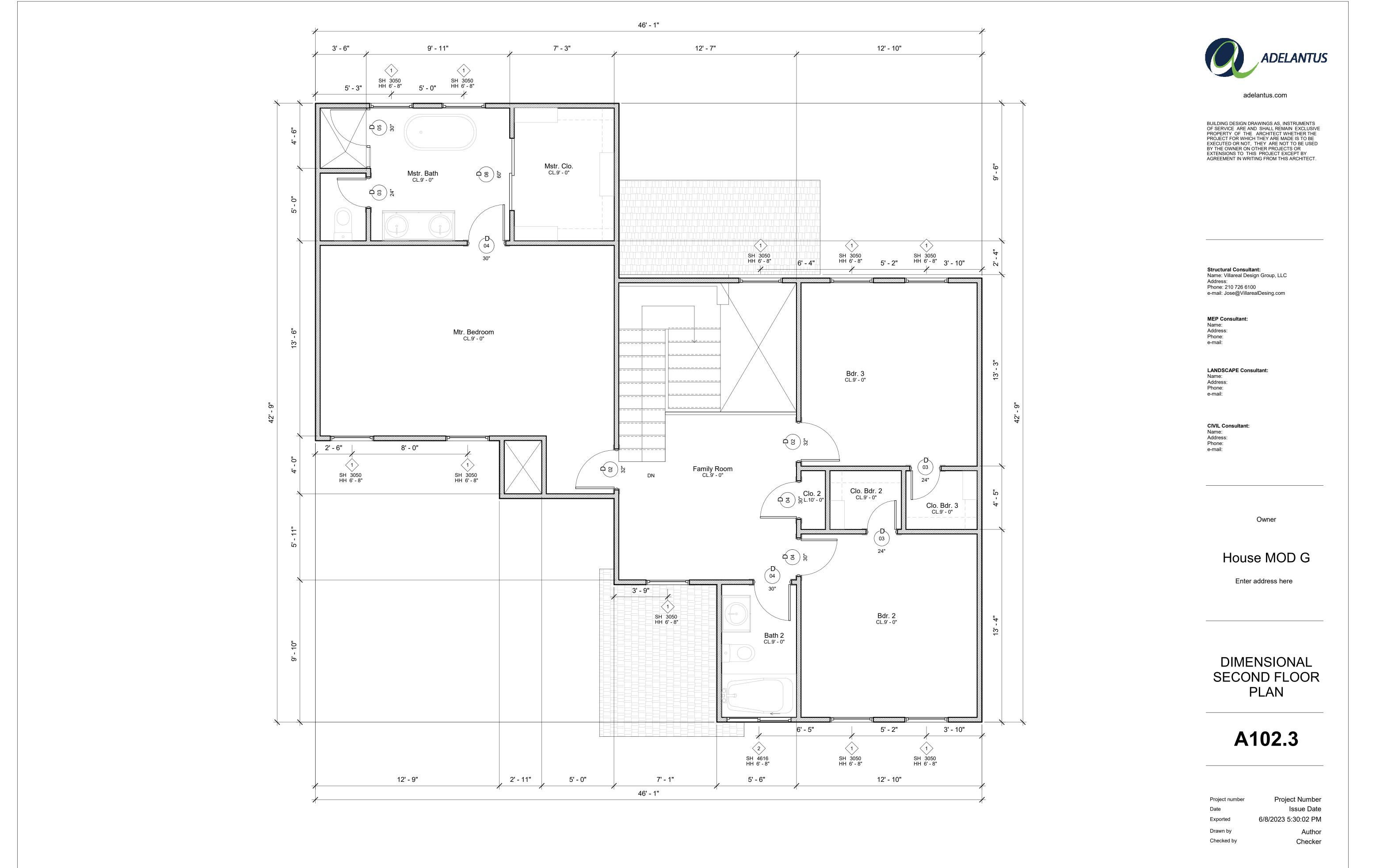


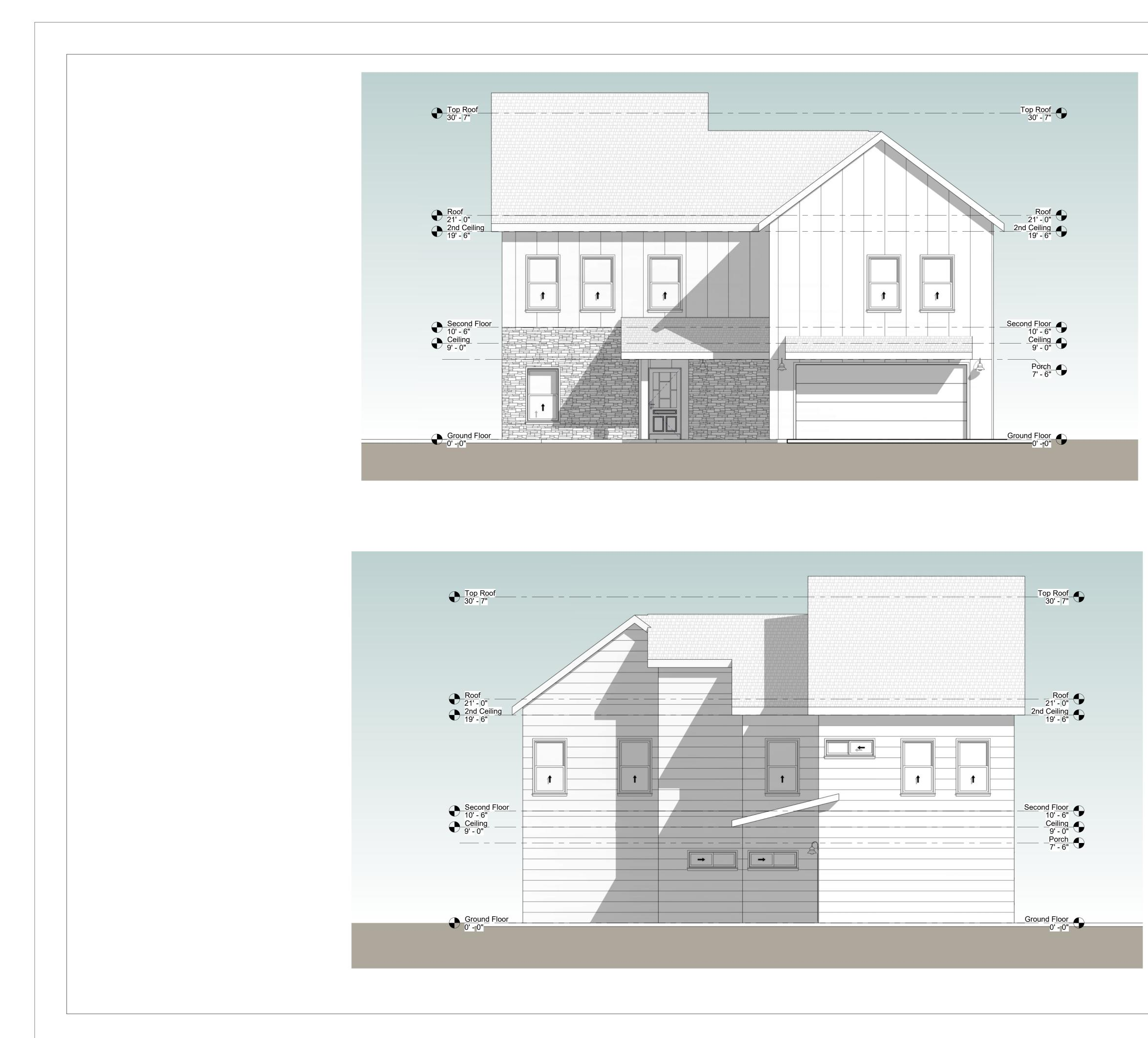
## A102.1

Project Number Issue Date 6/8/2023 5:30:01 PM Author Checker

Project number Date Exported Drawn by Checked by









BUILDING DESIGN DRAWINGS AS, INSTRUMENTS OF SERVICE ARE AND SHALL REMAIN EXCLUSIVE PROPERTY OF THE ARCHITECT WHETHER THE PROJECT FOR WHICH THEY ARE MADE IS TO BE EXECUTED OR NOT, THEY ARE NOT TO BE USED BY THE OWNER ON OTHER PROJECTS OR EXTENSIONS TO THIS PROJECT EXCEPT BY AGREEMENT IN WRITING FROM THIS ARCHITECT.

**Structural Consultant:** Name: Villareal Design Group, LLC Address: Phone: 210 726 6100 e-mail: Jose@VillarealDesing.com

**MEP Consultant:** Name: Address: Phone: e-mail:

**LANDSCAPE Consultant:** Name: Address: Phone: e-mail:

**CIVIL Consultant:** Name: Address: Phone: e-mail:

Owner

#### House MOD G

Enter address here

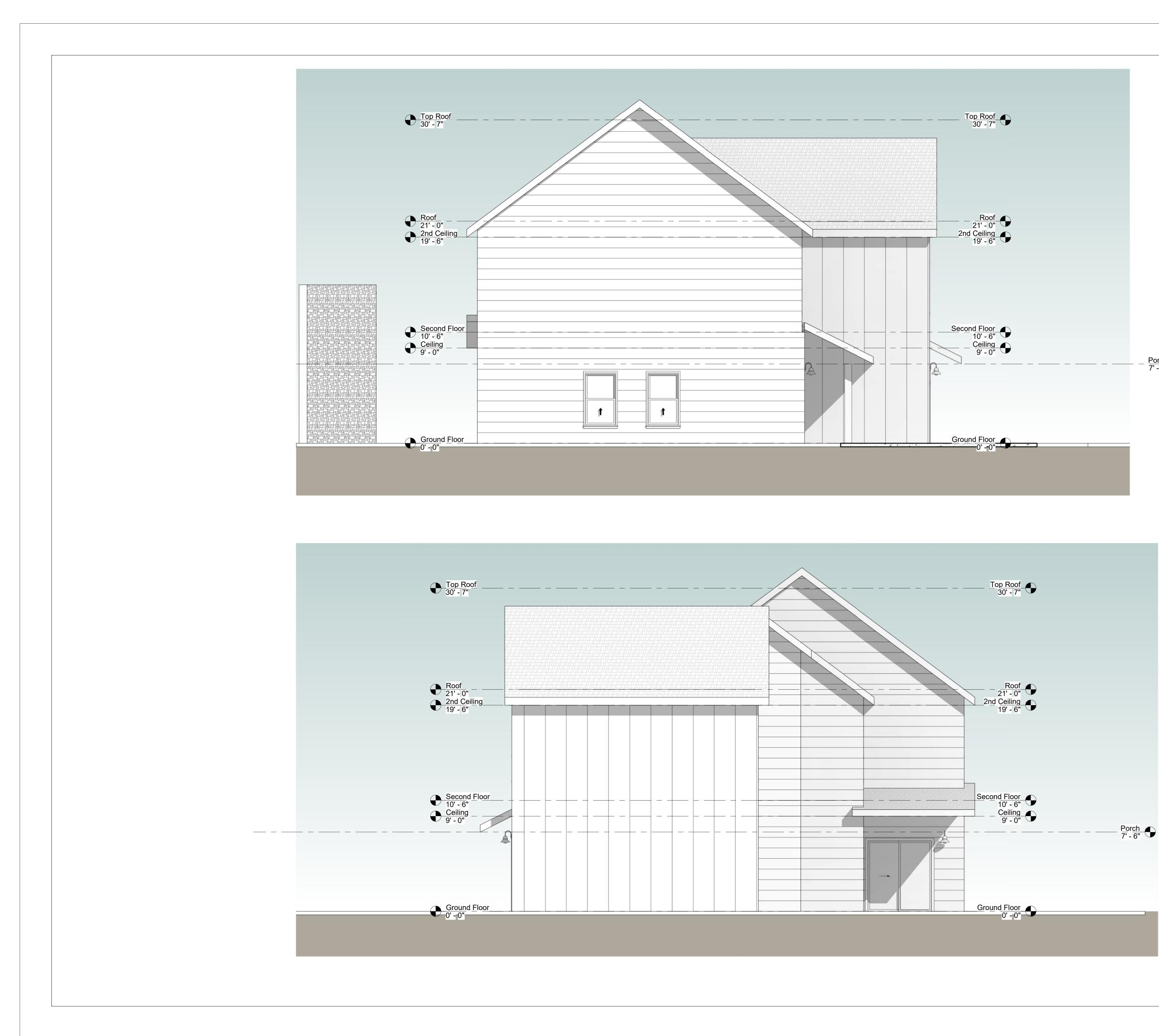
# ELEVATIONS NOTH & SOUTH



Project number Exported Drawn by Checked by

Date

Project Number Issue Date 6/8/2023 5:30:08 PM Author Checker





BUILDING DESIGN DRAWINGS AS, INSTRUMENTS OF SERVICE ARE AND SHALL REMAIN EXCLUSIVE PROPERTY OF THE ARCHITECT WHETHER THE PROJECT FOR WHICH THEY ARE MADE IS TO BE EXECUTED OR NOT, THEY ARE NOT TO BE USED BY THE OWNER ON OTHER PROJECTS OR EXTENSIONS TO THIS PROJECT EXCEPT BY AGREEMENT IN WRITING FROM THIS ARCHITECT.

Porch 7' - 6" **Structural Consultant:** Name: Villareal Design Group, LLC Address: Phone: 210 726 6100 e-mail: Jose@VillarealDesing.com

MEP Consultant: Name: Address: Phone: e-mail:

**LANDSCAPE Consultant:** Name: Address: Phone: e-mail:

**CIVIL Consultant:** Name: Address: Phone: e-mail:

Owner

#### House MOD G

Enter address here

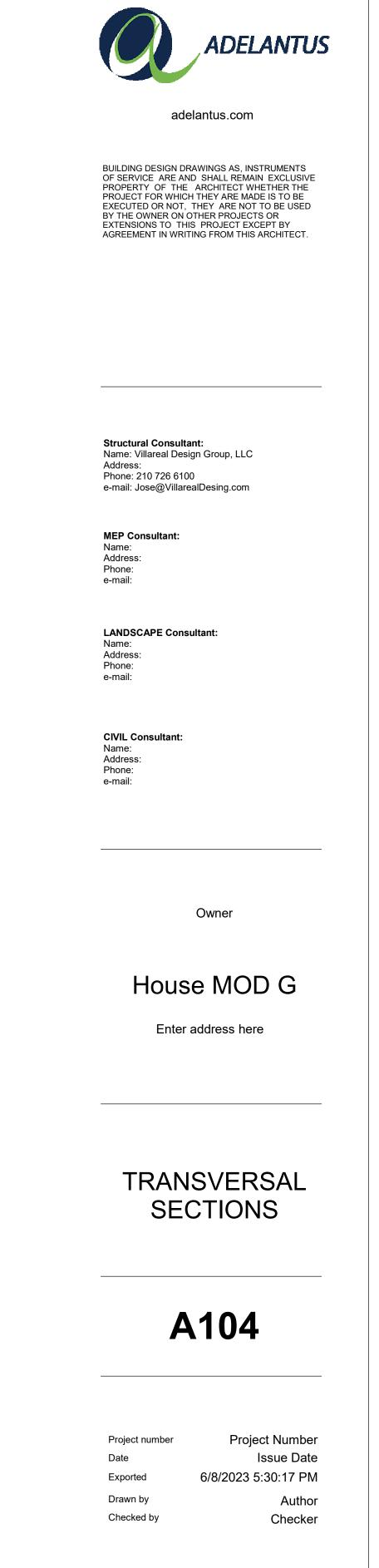


## A103.1

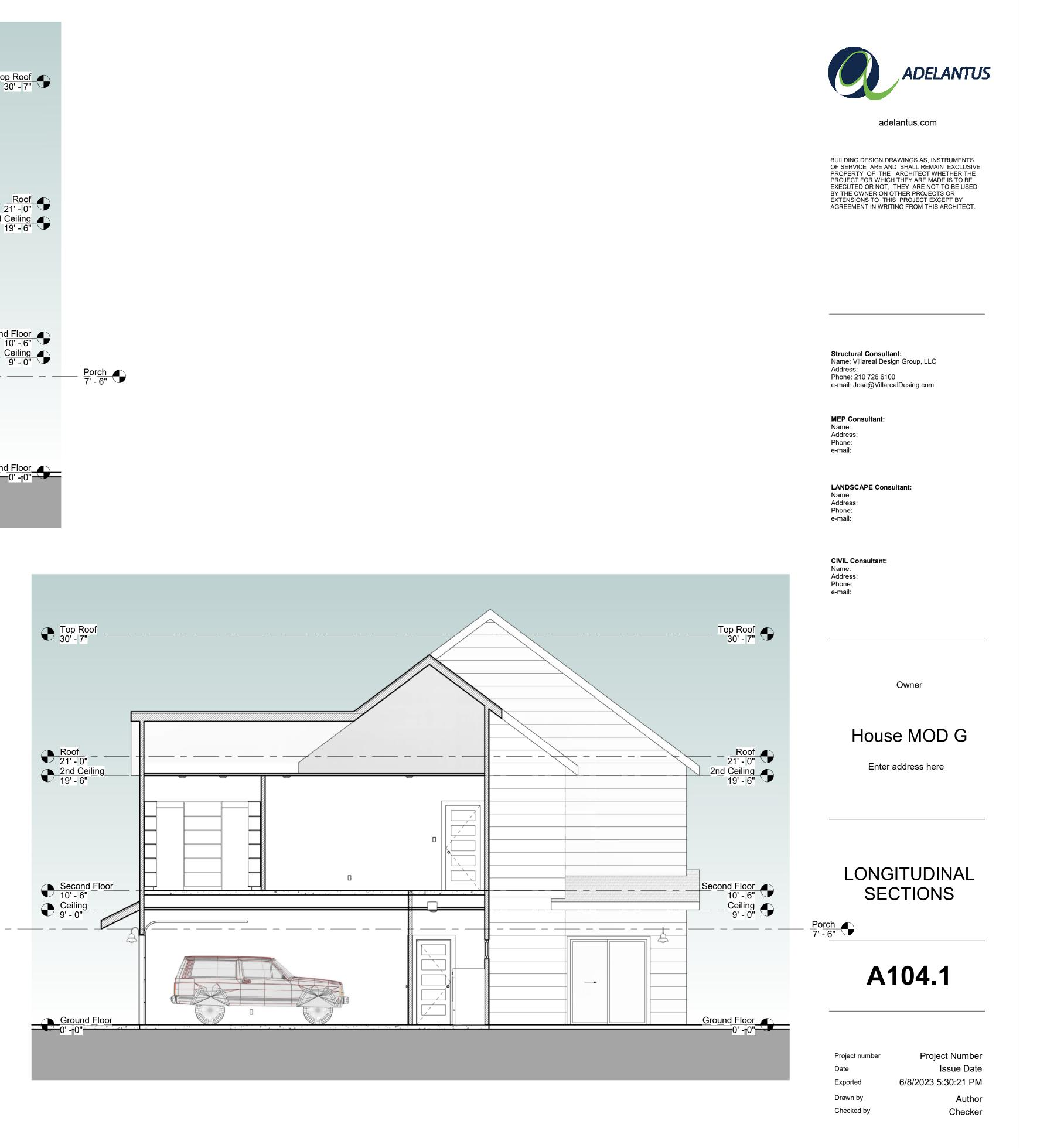
Project number Date Exported Drawn by Checked by Project Number Issue Date 6/8/2023 5:30:14 PM Author Checker

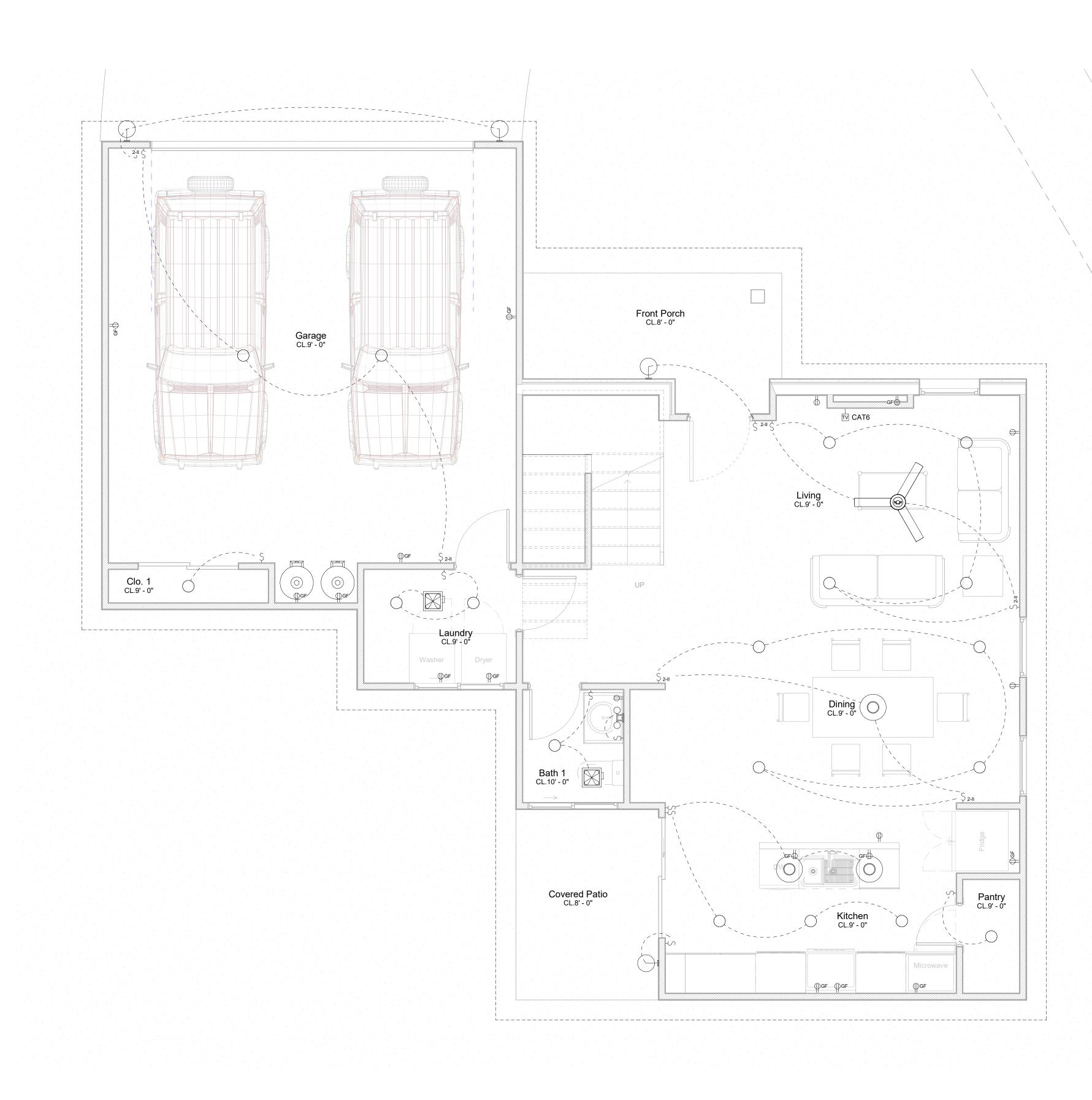














BUILDING DESIGN DRAWINGS AS, INSTRUMENTS OF SERVICE ARE AND SHALL REMAIN EXCLUSIVE PROPERTY OF THE ARCHITECT WHETHER THE PROJECT FOR WHICH THEY ARE MADE IS TO BE EXECUTED OR NOT, THEY ARE NOT TO BE USED BY THE OWNER ON OTHER PROJECTS OR EXTENSIONS TO THIS PROJECT EXCEPT BY AGREEMENT IN WRITING FROM THIS ARCHITECT.

Structural Consultant: Name: Villareal Design Group, LLC Address: Phone: 210 726 6100 e-mail: Jose@VillarealDesing.com

MEP Consultant: Name: Address: Phone: e-mail:

**LANDSCAPE Consultant:** Name: Address: Phone: e-mail:

**CIVIL Consultant:** Name: Address: Phone: e-mail:

Owner

#### House MOD G

Enter address here





Project Number

Project number Date Exported Drawn by Checked by

Issue Date 6/8/2023 5:30:22 PM Author Checker





BUILDING DESIGN DRAWINGS AS, INSTRUMENTS OF SERVICE ARE AND SHALL REMAIN EXCLUSIVE PROPERTY OF THE ARCHITECT WHETHER THE PROJECT FOR WHICH THEY ARE MADE IS TO BE EXECUTED OR NOT, THEY ARE NOT TO BE USED BY THE OWNER ON OTHER PROJECTS OR EXTENSIONS TO THIS PROJECT EXCEPT BY AGREEMENT IN WRITING FROM THIS ARCHITECT.

**Structural Consultant:** Name: Villareal Design Group, LLC Address: Phone: 210 726 6100 e-mail: Jose@VillarealDesing.com

**MEP Consultant:** Name: Address: Phone: e-mail:

**LANDSCAPE Consultant:** Name: Address: Phone: e-mail:

**CIVIL Consultant:** Name: Address: Phone: e-mail:

Owner

#### House MOD G

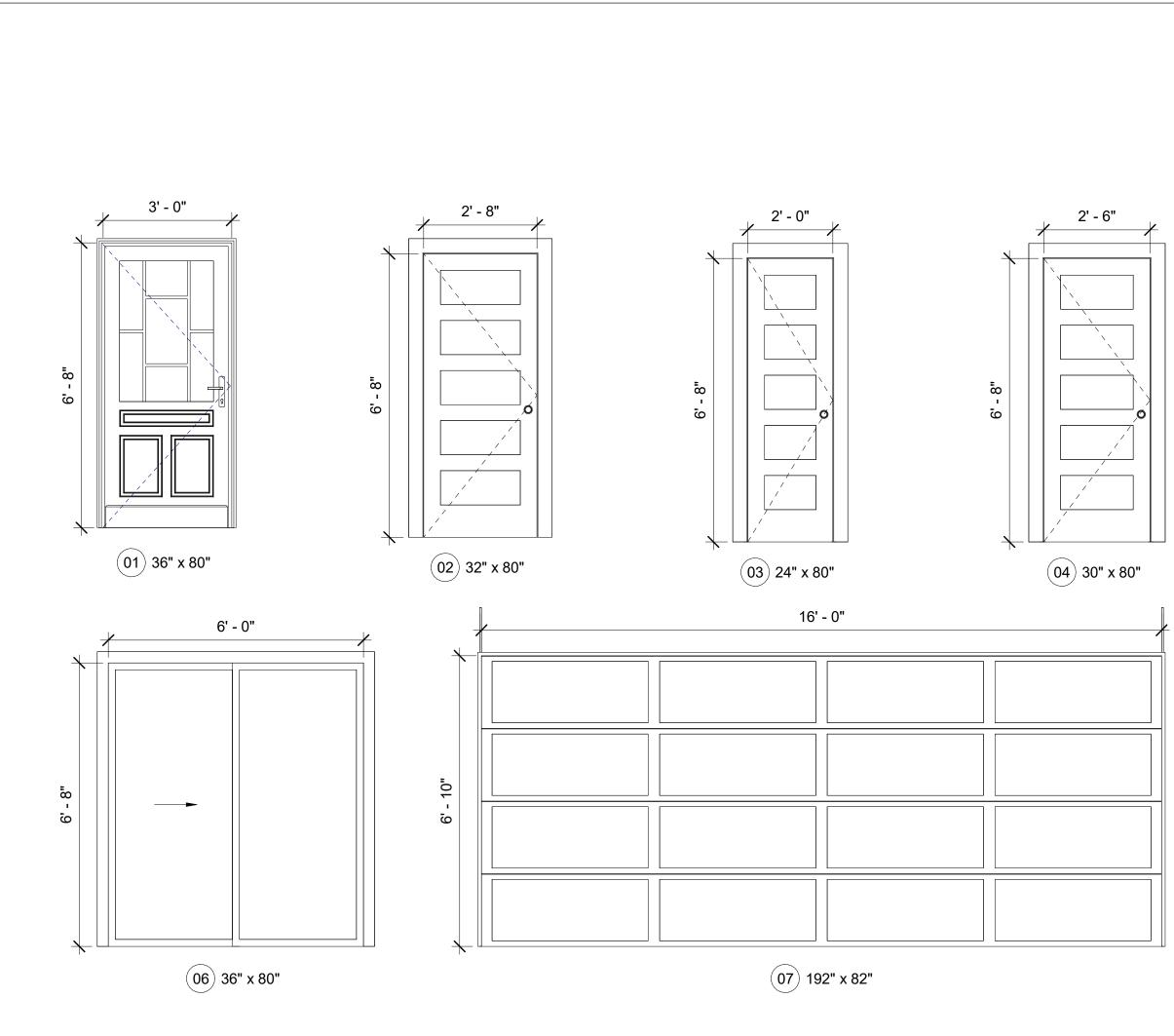
Enter address here

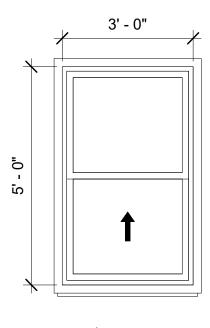


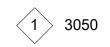
### A105.1

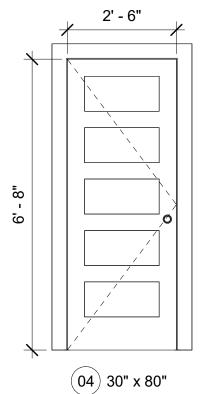
Project number Date Exported 6 Drawn by Checked by

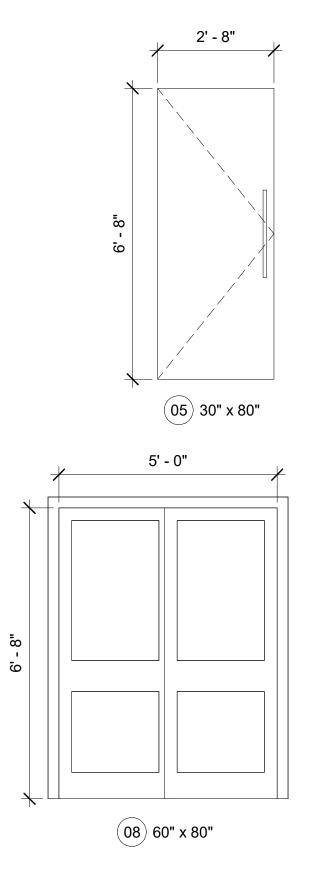
Project Number Issue Date 6/8/2023 5:30:22 PM Author Checker











			Door So	chedule	
Model	Count	Туре	Width	Height	Description
	1	192" x 84" 2	16' - 0"	7' - 0"	
01	1	36" x 80"	3' - 0"	6' - 8"	Entrance Door
02	4	32 x 80"	2' - 8"	6' - 8"	5 Panels Wood Door
03	4	24"X 80"	2' - 0"	6' - 8"	5 Panels Wood Door
04	5	30"X 80"	2' - 6"	6' - 8"	5 Panels Wood Door
05	1	60" x 80"	2' - 6"	6' - 8"	Shower Glass Door
06	1	72" x 80"	6' - 0"	6' - 8"	Doble Sliding Glass Door
80	2	60" x 80"	5' - 0"	6' - 8"	Double Sliding Wood
Total	19				

	4' - 6"
<b> </b>	J

<u>"</u>0

	Window Schedule				
Model	Count	Туре	Width	Height	D
1	13	3050	3' - 0"	5' - 0"	EXT White Vy
2	3	4616	4' - 6"	1' - 6"	EXT Black Vy
Total	16	,			

2 4616



adelantus.com

BUILDING DESIGN DRAWINGS AS, INSTRUMENTS OF SERVICE ARE AND SHALL REMAIN EXCLUSIVE PROPERTY OF THE ARCHITECT WHETHER THE PROJECT FOR WHICH THEY ARE MADE IS TO BE EXECUTED OR NOT, THEY ARE NOT TO BE USED BY THE OWNER ON OTHER PROJECTS OR EXTENSIONS TO THIS PROJECT EXCEPT BY AGREEMENT IN WRITING FROM THIS ARCHITECT.

- **or**

Structural Consultant: Name: Villareal Design Group, LLC Address: Phone: 210 726 6100 e-mail: Jose@VillarealDesing.com

MEP Consultant: Name: Address: Phone: e-mail:

LANDSCAPE Consultant: Name: Address: Phone: e-mail:

**CIVIL Consultant:** Name: Address: Phone: e-mail:

Owner

House MOD G

Enter address here

### Description

Vynil Vynil. INT White Vynil

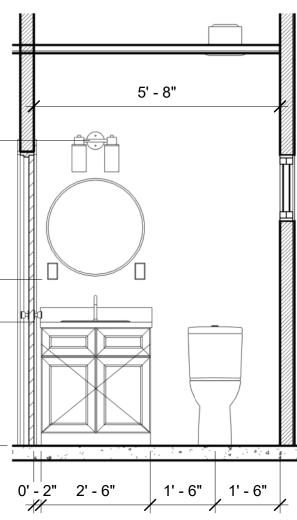




Project number Date Exported Drawn by Checked by

Project Number Issue Date 6/8/2023 5:30:23 PM Author Checker







BUILDING DESIGN DRAWINGS AS, INSTRUMENTS OF SERVICE ARE AND SHALL REMAIN EXCLUSIVE PROPERTY OF THE ARCHITECT WHETHER THE PROJECT FOR WHICH THEY ARE MADE IS TO BE EXECUTED OR NOT, THEY ARE NOT TO BE USED BY THE OWNER ON OTHER PROJECTS OR EXTENSIONS TO THIS PROJECT EXCEPT BY AGREEMENT IN WRITING FROM THIS ARCHITECT.

**Structural Consultant:** Name: Villareal Design Group, LLC Address: Phone: 210 726 6100 e-mail: Jose@VillarealDesing.com

**MEP Consultant:** Name: Address: Phone: e-mail:

**LANDSCAPE Consultant:** Name: Address: Phone: e-mail:

**CIVIL Consultant:** Name: Address: Phone: e-mail:

Owner

#### House MOD G

Enter address here





Project number Date Exported Drawn by Checked by

Project Number Issue Date 6/8/2023 5:30:25 PM Author Checker